



23 1/8" **ELECTRICAL & DATA** 69" Q AFF. REFERENCE PAGE 3 FOR EXACT LOCATION 46 3/4" PROXIMITY 25 5/8" 28 1/8" **OPEN**

CWT284706B2NNNNNNN

SCAN ME

WWW.PROXIMITYSYSTEMS.COM

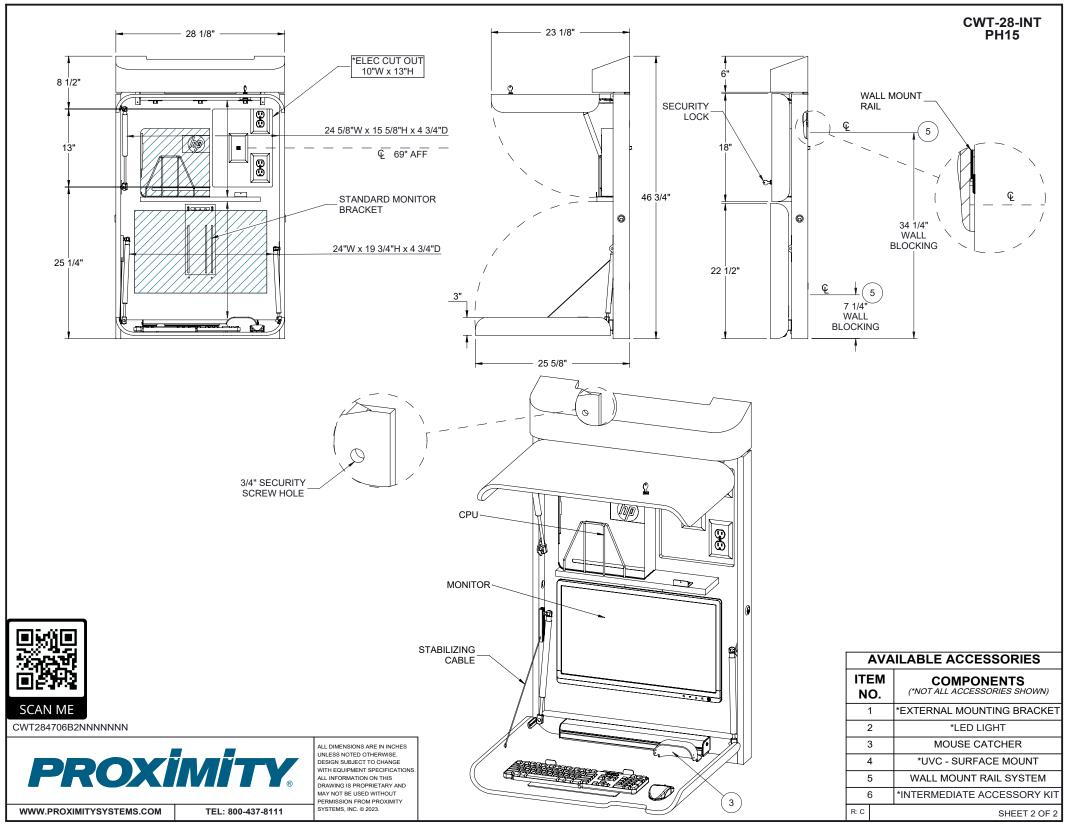
TEL: 800-437-8111

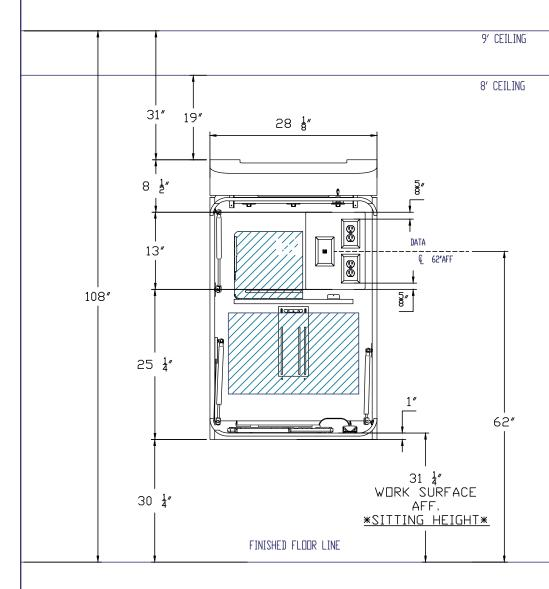
SPECIFICATIONS
*ASSUMES VESA HOLE PATTERN IS CENTERED ON MONITOR **EQUIPMENT MAX SIZE DIMENSIONS** CPU 15"W x 15"H x 4"D *MONITOR 22"W x 15"H x 2 1/2"D KEYBOARD / MOUSE AREA 22"W x 20"D

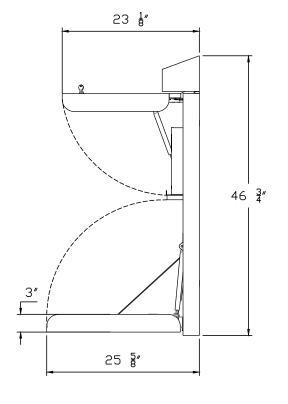
SHOWN

ALL DIMENSIONS ARE IN INCHES UNLESS NOTED OTHERWISE. DESIGN SUBJECT TO CHANGE WITH EQUIPMENT SPECIFICATIONS. ALL INFORMATION ON THIS DRAWING IS PROPRIETARY AND MAY NOT BE USED WITHOUT PERMISSION FROM PROXIMITY SYSTEMS, INC. © 2023.

	INCLUDED					
,	1.	N/A				
	2.	N/A				
3. N/A						
	RE	V: C	DRW BY: ZG	REV BY:ZG	REV DATE: JAN-1-2023	SHEET 1 OF 2







CWT284706B2NNNNNNN



ALL DIMENSIONS ARE IN INCHES UNLESS NOTED DTHERVISE. IRSIGN SUBJECT TO CHANGE WITH EQUIPMENT SPECIFICATIONS. ALL DECIMATION ON THIS DEAVING IS PROPRIETARY AND MAY NOT BE USED VITTROUT PERMISSION FROM PRODUITY SYSTEMS, ON. 6 2021.

SITE BASED DECISION
EXAMPLE ILLUSTRATED
ABOVE

